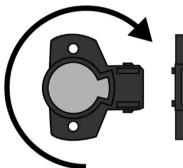
D Drive TPS Datasheet

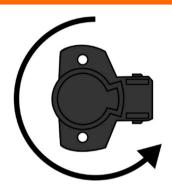
SENTPSLH / SENTPSRH





Pinout

- 1: Ground 0V
- 2: Output Signal
- 3: 5V Supply





Pinout

- 1: 5V Supply
- 2: Output Signal
- 3: Ground 0V

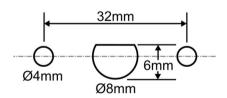
SENTPSRH (Grey)

Housing: Plastic

Connector: Junior Timer 3-Way **Supply Voltage:** 5V

Rotation: Clockwise Shaft

(Anti-Clockwise looking into sensor)



SENTPSLH (Black)

Housing: Plastic

Connector: Junior Timer 3-Way

Supply Voltage: 5V

Rotation: Anti-Clockwise Shaft

(Clockwise looking into sensor)

P: +64 9 525 2991 | E: sales@msel.com | W: www.msel.com 20M Sylvia Park Road, Mt Wellington, Auckland NZ

